

888-531-8378



School Performance Fact Sheet Calendar Years 2018 & 2019

<u>Certified Phlebotomy Technician – 80 Hours</u>

On-Time Completion Rates – Graduation Rates

(includes data for the two calendar years prior to reporting)

Calendar Year	Number of Students Who Began Program	Students Available for Graduation	Number of On-Time Graduates	On-Time Completion Rate
2018	397	397	247	62%
2019	371	371	170	46%

Student's Initials:	Date:	_		
Initial only after you	have had sufficient tin	ne to read and	understand t	he information.

Job Placement Rates (includes data for the two calendar years prior to reporting)

Calendar	Number of	Number	Graduates	Graduates	Placement
Year	Students	of	Available for	Employed	Rate %
	Who	Graduates	Employment	in the	Employed in
	Began			Field	the Field
	Program				
2018	397	327	211	0	0
2019	371	226	126	42	33

You may obtain from the institution a list of the employment positions determined to be the field for which a student received education and training by emailing info@phlebotomyusa.com

Gainfully Employed Categories

(includes data for the two calendar years prior to reporting)

Part Time vs Full Time Employment

Calendar Year	Graduate Employed in the field 20-29 hours per week	Graduate Employed in the field at least 30 hours per week	Total Graduates Employed in the field
2018	0	0	0
2019	7	35	42

Single Position vs. Concurrent Aggregated Position

Calendar Year	Graduate Employed in the field in a single position	Graduate Employed in the field in concurrent aggregated positions	Total Graduates Employed in the field
2018	0	0	0
2019	42	0	42

Self Employed / Freelance Positions

Calendar Year	Graduate Employed in the field in a single position	Total Graduates Employed in the field
2018	0	0
2019	0	42

When students finish the Phlebotomy class, they will still need to apply for licensing through the California Department of Public Health, Division of Laboratory Field Services. The average time frame to obtain licensing from Laboratory Field Services is 6 months from the time an application is made to them. We track students from the time of graduation for a period of 6 months to see if they have gained employment. Our employment numbers are lower than expected, due to the tracking window ending prior to eligibility for employment. Please direct any questions to info@phlebotomyusa.com.



888-531-8378

Institutional Employment

Calendar Year	Graduates employed in the field who are employed by the institution, an employer owned by the institution, or an employer who shares ownership with the institution.	Total Graduates Employed in the field
2018	0	0
2019	0	42

Student's Initials	s:Date:		-	
nitial only after	you have had suffic	cient time to read and	understand	the information.

License Examination Passage Rates

(continually administered examinations)

Calendar Year	Number of Graduates in Calendar Year	Number of Graduates Taking the Exam	Number who passed the first available exam	Number who failed the first available exam	Passage Rate
Jan – Dec 2018	327	327	327	0	100%
Jan – Dec 2019	226	226	226	0	100%

Licensure examination We are unable to colle			m the state agend	cy administering	the examinati	ion
Student's Initials:	Date:					
Initial only after you ha	ve had sufficient t	ime to read and	understand the in	nformation.		



888-531-8378

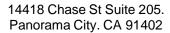
Salary and Wage Information

(includes data for the two calendar years prior to reporting)

	Annual Salary and Wages Reported Graduates Employed									
					in	the F	ield			
	\$ 20,000 to 25,000	\$ 25,000 to 30,000	to	to	to	\$ 45,000 to 50,000	\$ 50,000 to 55,000	\$ 55,000 to 60,000	\$ 60,000 to 65,000	
2018	0	0	0	0	0	0	0	0	0	0
2019	11	7	5	4	7	3	0	0	0	5

Student's Initials	:Da	te:			
Initial only after v	ou have had s	ufficient time to rea	ad and und	derstand the ir	nformation.

When students finish the Phlebotomy class, they will still need to apply for licensing through the California Department of Public Health, Division of Laboratory Field Services. The average time frame to obtain licensing from Laboratory Field Services is 6 months from the time an application is made to them. We track students from the time of graduation for a period of 6 months to see if they have gained employment. Our employment numbers are lower than expected, due to the tracking window ending prior to eligibility for employment. Please direct any questions to info@phlebotomyusa.com.





888-531-8378

<u>C</u>	<u>ost</u>	<u>Ot</u>	<u>Εαι</u>	1C	atic	n	a∟	2Ľ	oa	ran	1
			,	- 11					,		

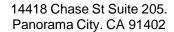
Total charges for the program for students con Additional charges may be incurred if the prog	npleting on-time in 2018 - \$1,595 & 2019 - \$1,795. gram is not completed on-time.
Student's Initials:Date:	
Initial only after you have had sufficient time to	
Federal Student Loan Debt	
does not meet the U.S. Department of Educati	are not eligible for federal student loans. This institution ion criteria that would allow its students to participate in udent aid programs.
Student's Initials:Date:	
Initial only after you have had sufficient time to	read and understand the information.
information you may have relating to complet	Private Postsecondary Education. Regardless of any ion rates, placement rates, starting salaries, or license ne information as calculated pursuant to state law.
by the institution may be directed to the Bureau	his fact sheet that have not been satisfactorily answered a for Private Postsecondary Education at 1747 N. Market appe.ca.gov, toll-free telephone number (888) 370-7589
Student Name - Print	
Student Signature	Date
School Official	Date



888-531-8378

Definitions

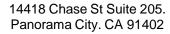
- "Number of Students Who Began the Program" means the number of students who began a
 program who were scheduled to complete the program within 100% of the published program
 length within the reporting calendar year and excludes all students who cancelled during the
 cancellation period.
- "Students Available for Graduation" is the number of students who began the program minus the number of students who have died, been incarcerated, or been called to active military duty.
- "Number of On-time Graduates" is the number of students who completed the program within 100% of the published program length within the reporting calendar year.
- "On-time Completion Rate" is the number of on-time graduates divided by the number of students available for graduation.
- "150% Graduates" is the number of students who completed the program within 150% of the program length (includes on-time graduates).
- "150% Completion Rate" is the number of students who completed the program in the reported calendar year within 150% of the published program length, including on-time graduates, divided by the number of students available for graduation.
- "Graduates Available for Employment" means the number of graduates minus the number of graduates unavailable for employment.
- "Graduates Unavailable for Employment" means the graduates who, after graduation, die, become incarcerated, are called to active military duty, are international students that leave the United States or do not have a visa allowing employment in the United States, or are continuing their education in an accredited or bureau-approved postsecondary institution.
- "Graduates Employed in the Field" means graduates who beginning within six months after a student completes the applicable educational program are gainfully employed, whose employment has been reported, and for whom the institution has documented verification of employment. For occupations for which the state requires passing an examination, the six months period begins after the announcement of the examination results for the first examination available after a student completes an applicable educational program.





888-531-8378

- "Placement Rate Employed in the Field" is calculated by dividing the number of graduates gainfully employed in the field by the number of graduates available for employment.
- "Number of Graduates Taking Exam" is the number of graduates who took the first available exam in the reported calendar year.
- "First Available Exam Date" is the date for the first available exam after a student completed a program.
- "Passage Rate" is calculated by dividing the number of graduates who passed the exam by the number of graduates who took the reported licensing exam.
- "Number Who Passed First Available Exam" is the number of graduates who took and passed the first available licensing exam after completing the program.
- "Salary" is as reported by graduate or graduate's employer.
- "No Salary Information Reported" is the number of graduates for whom, after making reasonable attempts, the school was not able to obtain salary information.





888-531-8378

Student's Right To Cancel

You are entitled to receive this refund of tuition paid through attendance at the first day of class, or the seventh calendar day after enrollment, whichever is later. You as the student have the right to cancel attendance at Phlebotomy Training Specialists and obtain a refund of your tuition, minus the \$250 deposit fee. You may obtain a refund of charges as outlined in the Enrollment Agreement by notifying the corporate office of Phlebotomy Training Specialists in writing at 247 South Millpond Dr Suite 600 Lehi Utah 84043 or by email

info@phlebotomvusa.com.

Student's Initials:	_Date:	
Initial only after you have ha	ad sufficient time to read and	understand the information.

PHLEBOTOMY

TRAINING SPECIALISTS

CALIFORNIA